Peterborough Early Learning System 2019 Fees and System Overview

A comprehensive system survey, focusing on funded services, parent fees, and educator compensation, was completed in May 2019 by Child Care, EarlyON, recreation providers, and special needs resourcing in the City and County of Peterborough.

Average Daily Child Care Fees





Infant: \$48.01 Range \$42-\$58

Toddler: \$42.54 Range \$37-\$47

7 S

Preschool: \$39.07 Range \$33-\$44

School Age (4-12): Before After Before & After \$10.24 \$13.02 \$20.93

Range

\$10-\$16

Range

\$17-\$25


Range

\$7-\$14



Full Day School Age: PA day, March Break, Summer \$33.67 Range \$30-\$36

Early Learning System Overview

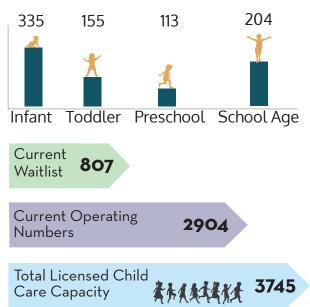


New Centralized Waitlist

The waitlist will help families find and secure child care. It will also help agencies fill child care spaces and understand local need.

The waitlist will identify the needs of our community and help us understand our service gaps.

Current Waitlist

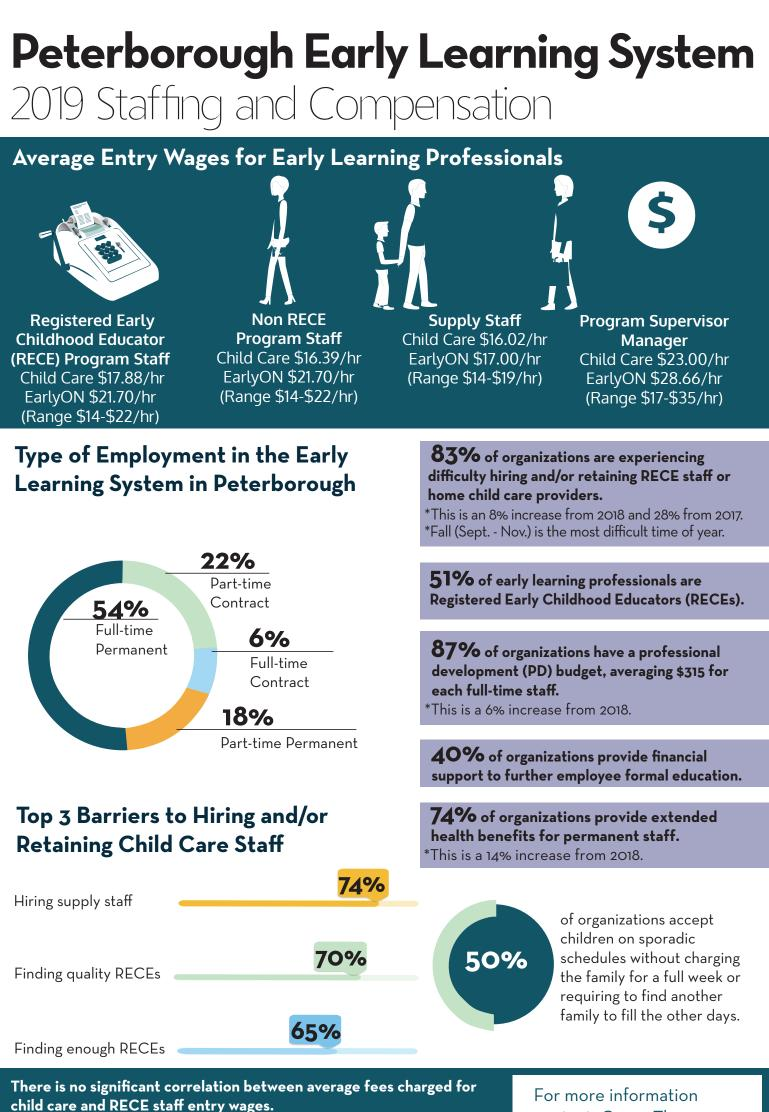


* Licensed capacity refers to the total number of licensed spaces. Operating numbers refers to the total number of spaces filled by children on a consistent basis.

System Affordability and Expansion Projects

In 2018, the City launched an affordability pilot with Buckhorn Child Care to increase affordability for families and provide greater access in a rural community. In total 32 children have benefited from reduced fees and the number of children enrolled increased by 77%. This pilot is still ongoing. These fees were excluded from the average daily child care fees above.

Licensed child care spaces that have been or will be added in 2019 = 109 spaces. Anticipated expansion of licensed child care spaces in 2020 = 106 spaces.



Estimates for range of child care fees and entry wages are rounded to the nearest dollar.

Wages presented are not inclusive of wage enhancement.

For staff entry wages, supply staff are comprised of both RECE and non RECE staff.

Municipal staff wages were excluded from the estimates shown. Municipal RECEs are paid an entry wage of \$31.52 per hour. For more information contact: Caren Thayer, Data Analysis Coordinator, Children's Services 705-748-8830 ext. 3637 cthayer@peterborough.ca

